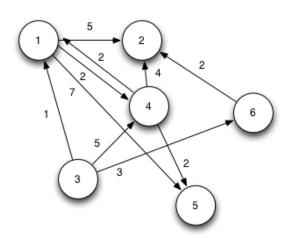
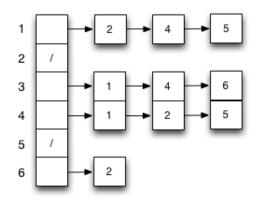
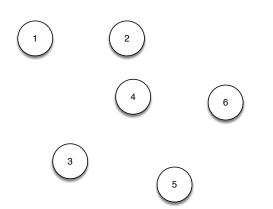
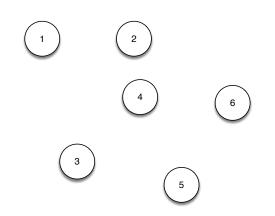
Show the execution of Dijkstra's algorithm using *vertex* β as the source. Fill in the chart for the final d and π values, indicate the edges used in the shortest paths, and list the order that the vertices were *removed* from the queue during the execution of the algorithm.



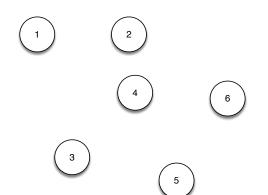




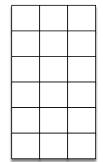
	key	u	pi	
ſ				
ſ				
ľ				
ľ				
ľ				
ł				
L				

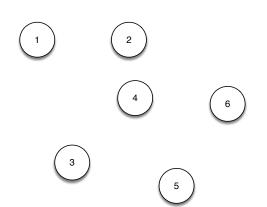


key	u	pi

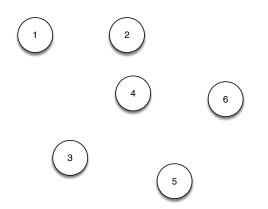








u	pi
	u



key	u	pi	